## LEON VALLEY PUBLIC LIBRARY TEXAS MUNICIPAL LIBRARY DIRECTORS ASSOCIATION ACHIEVEMENT OF LIBRARY EXCELLENCE AWARD APPLICATION

# CATEGORY 4. PROVIDE CULTURAL, TOPICAL, AND EDUCATIONAL PROGRAMMING FOR ADULTS AND FAMILIES

#### A. Take & Make Crafts:

Craft programs offered for pick-up during specific, advertised times from October 2020-June 2021. These crafts were packed in bags with all materials needed. A variety of crafts were offered for children, adults, and teens. See instructions for a Take & Make Craft in <a href="Attachment 1">Attachment 1</a>.

#### B. TRUNK OR TREAT DRIVE THRU

The library participated in the City of Leon Valley's Trunk or Treat Event. Staff passed out crafts and candy while in costume. Photos and Facebook event post in <a href="https://example.com/Attachment.2">Attachment 2</a>.

#### C. DRUM CIRCLE

This monthly program restarted in September. Drum Circle is led by a musician from the community. No music skills were required. Public of all ages were welcome to participate. Drums were supplied. See event post in <a href="Attachment 3.">Attachment 3.</a>

#### D. STORYTIME

Zoom storytimes were available from October 2020 – June 2021. In person storytimes resumed in July of 2021. See photos of in-person storytimes in <u>Attachment 4</u>.

#### E. BOOKS TO NETFLIX BOOK CLUB

A new adult book club began where members read the books that inspired Netflix movies or series and met to compare them to the movies. See a Facebook post in Attachment 5.


#### **CATEGORY 4 ATTACHMENTS:**

- Attachment 1: Take & Make Craft
- Attachment 2: Trunk or Treat Drive Thru
- Attachment 3: Drum Circle Event Post
- Attachment4: Storytime Photos
- Attachment 5: Books to Netflix Facebook Post


# Earth Day Flower Craft



• Optional Step: Fold each cupcake liner in half 4 times. With scissors round off the wide end opposite the point.



- Glue glue the middle of two liners together, (white sides together). You will have enough for 4 sets.
- Glue the middle of the remaining matching liners together in the middle. This will make two flowers.
- Cut out the Earth shapes on this page and glue to the middle of each flower.
- · Glue flowers to the blue paper.
- Add stems (pipe cleaners), leaves (from bottom of this page), and grass (green paper).



Back to Section 4.A

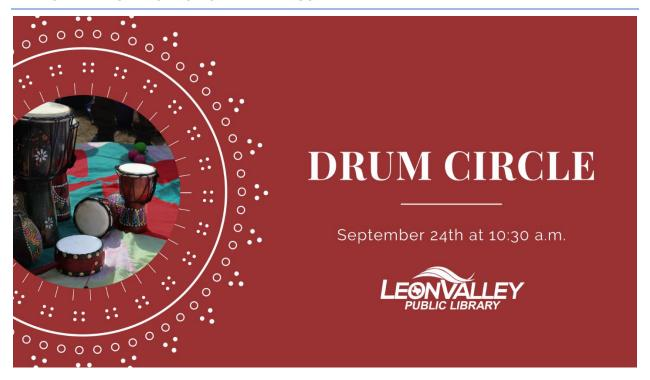
## ATTACHMENT 2: TRUNK OR TREAT DRIVE THRU





Back to Section 4.B

#### ATTACHMENT 3: DRUM CIRCLE EVENT POST



Back to Section 4.C

## ATTACHMENT4: STORYTIME PHOTOS

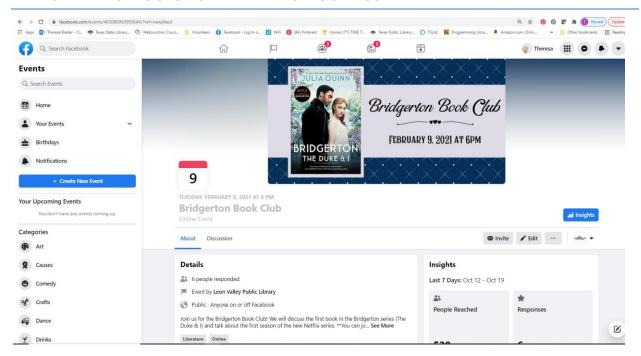




Back to Section 4 D.

Back to Attachments

#### ATTACHMENT 5: BOOKS TO NETFLIX FACEBOOK POST



Back to Section 4.E